LED Retrofit for HID - U.S. Made with U.S. Made LEDS, UL and DLC Listed							
Model	Description	LED Board Dimensions	Replaces HID	Lumens	WHL Price		
ECO 9aar7-7	7 LED (17 watt) round LED board with 20 watt power supply	3" Dia. x 1.5"	70 to 100W	1357	\$143.27		
ECO 5r14-7	14 LED (34 watt) round LED board with 40 watt power supply	5" Dia. x 1.50"	100 to 250W	2738	\$177.31		
ECO 9ar14-7	14 LED (34 watt) LED board with 40 watt power supply	7.25" x 3.625" x 1.50"	100 to 250W	2738	\$181.56		
ECO 6r28-7	28 LED (68 watt) LED board with 90 watt power supply	6.75" Dia. x 1.50"	250 to 320W	5832	\$326.24		
ECO 9r28-7	28 LED (68 watt) LED board with 90 watt power supply	7.25" x 7.50" x 1.50"	250 to 320W	5832	\$262.41		
ECO 8r42-7	42 LED (98 watt) LED board with 132 watt power supply	10" X 7.25" X 1.50"	400W+	8551	\$374.47		
ECO 12r56-7	56 LED (129 watt) LED board with 150 watt power supply	13-3/8" X 7.50" X 1.50"	400 to 600W+	10636	\$489.36		
ECO 2x8r42-7	2 x 42 LED 98 watt LED boards (196 watt total) with 2 x 132 watt power supply	10" X 16.25" X 1.50"	750 to 1000W	17102	\$748.93		
ECO 2x12R56-7	2 x 56 LED 129 watt LED boards (258 watt total) with 2 x 150 watt power supply	13-3/8" x 15.0" x 1.50"	1000 to 1500W	21272	\$979.20		
ECO 4x9r28-7	4 x 28 LED 68 watt LED boards (272 watt total) with 4 x 90 watt power supply	15" x 15" x 1.50"	1000 to 1500W	23328	\$1,059.25		
ECO 4x8r42-7	4 x 42 LED 98watt LED boards (392 watt total) with 4 x 132 watt power supply	20" x 32.5" x 1.50"	1000 to 1500W	34204	\$1,497.87		
High Bay Kit	3 Piece Kit				\$42.55		
Demo Case	Shows 34 and 68 watt boards in suitcase, with cord, kW meter				\$595.00		
Step Down	For 480V or 347V (please specify)				\$35.47		
Double High Bay Kit	For 2 Boards into a High Bay Fixture				\$80.00		
Assembly	In House Fixture Assembly (for complete fixtures, not retrofits)				\$29.63		
Plate-16	Plates up to 16"				\$35.47		
Plate-23	Plates from 16" to 23"				\$49.64		
Plate-23+	Plates over 23.25"				\$63.83		

Notes: Add LED Board to Plate for Complete Retrofit Kit

Cost

Color Temp: 5700K Standard (Custom colors

available)

Voltage: 90 to 277 Standard

7 Year Warranty Standard, add 5% for 10 Year Warranty

LED HID Retrofit Fixture Housings and Accessories					
Part Number	Description	WHL Price			
1 ALM	Area Light Medium	\$202.64			
2 LFL	Large Flood Light	\$143.87			
3 LWP	Large Wall Pack	\$107.39			
4 ELFL	Extra Large Flood Light	\$310.03			
5 SFL	Small Flood Light	\$38.49			
6 RBF	Round back Flood	\$43.56			
7 MSF	Mid Size Flood Light	\$49.88			
8 MEDF	Medium Flood Light	\$121.57			
9 MFLSF	Swivel Mounting Bracket With Angler	\$52.29			
10 MFSB	Swivel Mounting Bracket	\$17.73			
11 FLMA 6	6" Mounting For Square Pole	\$33.43			
12 FLMA 10	10" Mounting For Square Pole	\$54.71			
13 FLMA 12	12" Mounting For Square Pole	\$62.83			
14 FLMA 18	18" Mounting For Square Pole	\$68.89			
15 MWP	Medium Wall Pack	\$59.77			
16. SWPG	Small Wall Pack (glass lens)	\$56.73			
17 SWPP	Small Wall Pack (polycarbonate lens)	\$44.57			
18 ARSBF	Area Light Shoe Box (Flat Lens)	\$ 434.76			
19 MCWP	Medium Cutoff Wall Pack	\$113.17			
20 LDWP	Large Deep Wall Pack	\$102.32			
21 LCWP	Large Cutoff Wall Pack	\$137.79			
22 RWPG	Round Wall Pack	\$151.97			
23 8 x 8	8x8 Small Canopy Only	\$49.64			
24 12x12 CV	12x12 Canopy	\$70.92			
25 15" RC	15" Round Canopy	\$83.08			
26 15RC ACR	Acrylic Lens for RC15 Fixture	\$20.27			
27. НВ-ВН	High Bay E-Rated Ballast Housing	\$47.63			
28. 16 ACR	16" Acrylic Refractor Assembly for HB	\$60.73			
29. 16ALR	16" Aluminum Reflector for HB	\$28.37			
30. 22ALR	22" Aluminum Reflector for HB	\$50.65			
31. 22ACR	22" Acrylic Refractor Assembly for HB	\$63.83			
32. 22FA	22" Flat Lens	\$42.55			
33. LB	Low Bay E Rated	\$44.59			
34. 22EZCB	22" Clamp For High Bay Bottom Lens	\$20.27			
35. RL1D	Roadway Lumiaire (Cobrahead) Drop Lens	\$127.65			
36. USCG	Utility Small Cobra Head Drop Lens	\$131.71			
37. VGL	Vandal Resistant Garage Fixture	\$101.31			
38. CS120	120 Volt Cord With Plug 16-3 36"	\$20.27			
		-			

Notes: Add fixture housing cost to LED cost, mounting plate and mounting labor for total fixture cost. Mounting hardware is additional. See fixture photos pages 4-12.

LED HID Retrofit Fixture Housings and Accessories					
Part Number	Description	WHL Price			
39. TLPC120	120 volt Photo Cell	\$14.69			
40. TLPCMV	P- Cell Twist Lock MV Utility	\$17.93			
41. RL1D GL	Replacement Lens For RL1D Drop Lens	\$30.39			
42. ESWP 84 CF MV	Euro Style Wall Pack	\$151.97			
43. EL 13 CF 120	Entry Light	\$30.20			
44. 5U790	277 Volt Swivel Screw In Photo Control	\$39.72			
45. MSWP	Medium Semi Cut Off Wall Pack	\$77.00			
46. SPMRP	Swivel Pendant Mounting Plate Round	\$20.27			
47. SPMSP	Swivel Pendant Mounting Plate Square	\$17.21			
48. LSWP	Large Semi Cut Off Wall Pack	\$84.09			
49. 12WP	12" Wall Pack	\$80.85			
50. HFL	Horizontal Wall Pack	\$127.95			
51. HFLSY	Small Mounting Yoke For HFL	\$17.43			
52. HFLLY	Large Mounting Yoke For HFL	\$35.92			
53. FLPTM	Bronze Finished Tenon Mount For HFL	\$35.33			
54. RWPG	Round Wall Pack with Grid	\$172.24			
55. 22WG	22" Wire Guard For High Bays	\$24.17			
56. 11RC	11" Round Canopy	\$60.80			
57. Controller	Pappi Controller Square Canopy	\$212.72			
58. Pappi Round	Pappi 12" Round Canopy Fixture	\$301.92			
59. LFLWG	Large Flood Light Wire Guard	\$40.52			
60. MEDFWG	Med Flood Light Wire Guard	\$25.33			
61. LFLGS	Large Flood Light Glare Shield	\$57.75			
62. FLMA6R	6" Mounting Arm For Round Pole	\$40.76			
63. BPC 208/277	Button Photo Cell 208-277 Volt	\$18.21			
64. BPC 120	Button Photo Cell 120 Volt	\$12.13			
65. SL -BH	Sports Lighter Ballast Housing	\$113.17			
66. SLPTM	Sports Lighter Pole Top Mount	\$32.43			
67. SLR 5	Sports Lighter 21" Reflector	\$77.92			
68. SLR 5 Lens	Sports Lighter Lens, Clamp and Seal	\$32.43			
69. SLC Complete	Sport Lighter Complete Fixture	\$255.95			
70. MA WPB 150A 030	30" Alum Mount For Wood Pole	\$23.80			
71. ELFLSF	Extra Large Flood Slip Fitter	\$65.35			
4	· · · · · · · · · · · · · · · · · · ·				

Notes: Add fixture housing cost to LED cost, mounting plate and mounting labor for total fixture cost. Mounting hardware is additional. See fixture photos pages 4-12.

Demo Kit



Includes Carrying Case, 34 watt and 68 watt LED Boards / Drivers, Cord, kW/Amp Meter

Wall Packs




Medium Wall Pack
MWP




Large Wall Pack



12" Wall Pack




Round Wall Pack Grid




Large Semi-Cutoff Wall Pack

Wall Packs







Large Cutoff-Wall Pack



Entry Light

Flood Lights



Small Flood SFL



Mid Size Wide Flood
Tenon Mount MSF



Medium Flood



Large Flood LFL



Extra Large Flood

Flood Lights



Area Light Medium ALM



Horizontal Flood HFL



Round Back Flood RBF

High Bays



High Bay 22" Acrylic
Open Bottom Reflector
HB-OPEN



High Bay 22" Acrylic Enclosed Lens HB-ENC

Roadway Lighting



Roadway Lighting Drop Lens



Roadway Lighting Flat Lens

Canopy Fixtures



12X12 Medium Canopy 12X12CV



12" Diameter Round Canopy-recessed



Round 15"
15RC

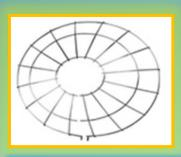


15X15X7 Square Canopy **CONTROLLER**

Accessories



High Bay Flat Acrylic Lens 22" 22FA



Wire guard 22"
22WG



Swivel pendant mount round plate with a ball that allows fixture to hang straight (mount to standard electrical box; 3/4"

conduit) **SPMRP**



Swivel pendant mount square plate with a ball that allows fixture to hang straight (mount to standard electrical box; 3/4"

conduit) **SPMSP**



Area Light Slip Fitter **MFLSF**



Area Light Mounting Arm start FLMA6,10,12,18



- •36" Cord
- •Misc Cord 120V
- •Misc Cord 240V
- •Misc Cord 277V
- •Misc Cord 48oV